## Integrated LED Exterior Wall Sconce

Par	t N	um	ber
	• • •	•••••	~ ~ .

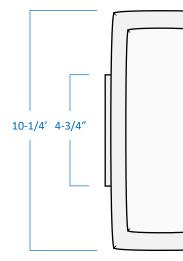
## AL5130-BK

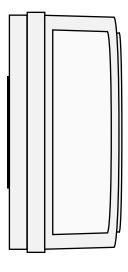
Project	
Date	
Туре	
Location	

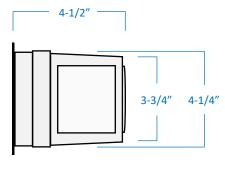
## **Product Specifications**

Description	Modern style wall sconce with clean lines. Perfect for exterior ambient lighting.
Finish	Black
Lens	White Acrylic
Construction	Die Cast Aluminum
Dimensions	4-3/4"Width x 10-1/4"Height x 4-1/2"Extension
Light Source	18 Watts Integrated LED
Light Output	600 Lumens
Colour Temp.	3000 Kelvins (warm white)
Colour Rendering	> 90 CRI
Rated Life	Up to 25,000 hours
Certifications	cETLus Listed   CSA Certified Suitable for wet locations
Features	120V   60Hz Wall mount only (hardware included)









Top View

Front View

Side View

SAN REMO

GTA Office: 151 Aviva Park Drive, Woodbridge Ottawa Office: 200 Iber Road, Unit 5, Stittsville

Tel: 905-669-1230 Tel: 613-836-1977 www.sanremolighting.com © All rights reserved